



Retrofit and New Construction WINDOW PRODUCT LINEUP

With six independent top-performing window product lines, Wincore® has the right product for the right application.



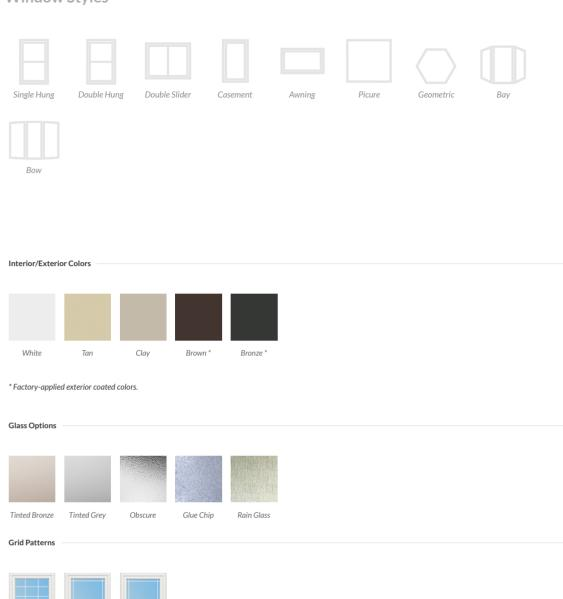
|--|

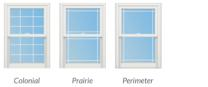
5400 SERIES WINDOW

5400 Features


- Attractive contoured frame fits with any home style.
- Dual-paned glass unit can be ordered with optional Low E glass and an Argon gas fill to maximize energy efficiency.
- Insulating glass unit is set ½" into the sash to keep edges warmer.
- Frames and sash, welded at the corners, create strong, effective units.
- Weatherseals placed at key points around each sash increase weather performance by reducing air flow.
- Standard Low E/Argon-filled insulating glass unit provides years of energy efficiency.
- The U-channel spacer system is more efficient than conventional box spacers because it reduces conduction rates.
- Contoured grids are located inside the insulating glass unit provide a smooth, easy-to-clean surface.
- Comprehensive warranty.

Window Styles





Internal Grid Options



Cam Locks

